Title stata.com

import fred — Import data from Federal Reserve Economic Data

Description Quick start Menu Syntax
Options Remarks and examples Stored results References

Also see

Description

import fred imports data from the Federal Reserve Economic Data (FRED) into Stata. import fred supports data on FRED as well as historical vintage data on Archival FRED (ALFRED). freddescribe and fredsearch provide tools to describe series in the database and to search FRED for data based on keywords and tags.

Quick start

Before running any of the commands below, you will need to obtain a FRED key and set it using set fredkey.

Import series code1 and code2 from FRED

import fred code1 code2

Import vintage series code1 and code2 as available on September 15, 2008, and September 15, 2009, from FRED

import fred code1 code2, vintage(2008-9-15 2009-9-15)

Display metadata describing series code1 and code2

freddescribe code1 code2

Search FRED for series matching keywords "investment" and "share" and tagged with "pwt" and "usa" fredsearch investment share, tags(pwt usa)

Menu

File > Import > Federal Reserve Economic Data (FRED)

Syntax

```
Set FRED key

set fredkey key [, permanently]

Import FRED data

import fred series_list [, options]

or

import fred, serieslist(filename) [options]

Describe series

freddescribe series_list [, detail realtime(start end)]

Search series

fredsearch keyword_list [, search_options]
```

key is a valid API key, which is provided by the St. Louis Federal Reserve and may be obtained from https://research.stlouisfed.org/docs/api/api_key.html.

series_list is a list of FRED codes, for example, FEDFUNDS.

keyword_list is a list of keywords.

options	Description
---------	-------------

*serieslist(filename)	specify series IDs using a file
<u>serres</u> risc (juename)	
<pre>daterange(start end)</pre>	restrict to only observations within specified date range
aggregate(frequency[, method])	specify the aggregation level and aggregation type
real time (start end)	import historical vintages between specified dates
<pre>vintage(datespec)</pre>	import historical data by vintage dates
nrobs	import only new and revised observations
initial	import only first value for each observation in a series
long	import data in long format
<u>nosumm</u> ary	suppress summary table
clear	clear data in memory before importing FRED series

^{*}serieslist() is required if *series_list* is not specified.

collect is allowed with fredsearch; see [U] 11.1.10 Prefix commands.

clear does not appear in the dialog box.

If start and end are provided as dates, they must be daily dates using notation of the form 31Jan2016, 2016-01-31, 2016/01/31, or 01/31/2016.

datespec may be

```
date a daily date date_1 \ date_2 \ \dots \ date_n a list of daily dates all available dates
```

search_options	Description
<u>id</u> only	require keywords to appear in series IDs only
tags(tag_list)	search by tag_list
taglist	list tags present in current search results
sort(sortby[, sortorder])	list matched series in order specified by sortby
<u>det</u> ail	list full metainformation for each search result
$\underline{\mathtt{sav}}\mathtt{ing}(\mathit{filename}ig[\mathtt{,replace}ig])$	save series information to filename.dta

saving() does not appear in the dialog box.

Options

Options are presented under the following headings:

Option for set fredkey Options for import fred Options for freddescribe Options for fredsearch

Option for set fredkey

permanently specifies that, in addition to setting the key for the current Stata session, the key be remembered and become the default key when you invoke Stata.

Options for import fred

serieslist(*filename*) allows you to import the series specified in *filename*. The series file must contain a variable called seriesid that contains the IDs of the series you wish to import. serieslist() is required if *series_list* is not specified.

daterange(start end) specifies that only observations between the start date and end date should be imported. start and end must be specified as either a daily date or a missing value (.). Use daterange(. end) to import all observations from the first available through end. Use daterange(start.) to import from start through the most recently available date.

aggregate(frequency[, method]) specifies that the data should be imported at a lower frequency than the series' native frequency along with an optional method of aggregation.

frequency may be <u>daily</u>, <u>weekly</u>, <u>biweekly</u>, <u>monthly</u>, <u>quarterly</u>, <u>semiannual</u>, <u>annual</u>, weekly ending friday, weekly ending thursday, weekly ending wednesday, weekly ending tuesday, weekly ending monday, weekly ending saturday, biweekly ending wednesday, or biweekly ending monday.

method may be avg (the within-period average), sum (the within-period sum), or eop (the end-of-period value). The default is avg.

realtime(start end) specifies a real-time period between which all vintages for each series are
imported. The vintage available on start is imported, as are all vintages released between start
and end. Either of start or end may be replaced by a missing value (.). If start is a missing value,
then all vintages from the first available up through end are imported. If end is a missing value,
then all vintages from start up through the most recent available are imported. realtime() may
not be combined with vintage().

vintage(datespec) imports historical vintage data according to datespec. datespec may either be a
list of daily dates or _all. When datespec is a list of dates, the specified series are imported as
they were available on the dates in datespec. When datespec is _all, all vintages of the specified
series are imported. vintage() may not be combined with realtime().

nrobs specifies that only observations that are new or revised in each vintage be imported. Old and unrevised observations are imported as the missing value .u.

initial specifies that only the first value for each observation of the series be imported. This option may not be combined with nrobs.

long specifies that each series be imported in long format.

nosummary suppresses the summary table.

The following option is available with import fred but is not shown in the dialog box:

clear specifies that the data in memory should be replaced with the imported FRED data.

Options for freddescribe

detail displays full metainformation available about series_list.

realtime(start end) provides historical vintage information about series_list during the real-time period specified by start and end. Either start or end may be replaced by a missing value (.). If start is a missing value, then all vintages from the first available up through end are described. If end is a missing value, then all vintages from start up through the most recent available are described.

Options for fredsearch

idonly specifies that the keywords in *keyword_list* be found in series IDs rather than elsewhere in the metadata.

tags(tag_list) searches for series that have all the tags specified in tag_list. The complete list of available tags is provided by FRED. Tags form a space-separated list. Tags are case-sensitive and all FRED tags are in lowercase.

taglist lists all the tags present in the current search results.

sort(sortby[, sortorder]) lists the search results in the order specified by sortby.

When searching series, *sortby* may be <u>popularity</u>, id, title, <u>lastup</u>dated, <u>frequency</u>, <u>obss</u>tart, <u>obse</u>nd, units, or <u>seas</u>onaladj. By default, popularity is used.

When searching with the taglist option, *sortby* may be name or series_count. name means the tag name, and series_count is the count of series associated with the tag in the search results. By default, series_count is used.

You can optionally change the order of the search results from descending (<u>descending</u>) to ascending (<u>ascending</u>) order. The default order when searching by popularity, lastupdated, or series_count is descending; otherwise, the default sort order is ascending.

detail lists full metainformation for each series that appears in the search results.

The following option is available with fredsearch but is not shown in the dialog box:

saving(filename | , replace |) saves the search results to a file. The filename may then be specified
in the serieslist() option of import fred to import the series located by the search. The
optional replace specifies that filename be overwritten if it exists.

Remarks and examples

stata.com

Remarks are presented under the following headings:

Introduction and setup The FRED interface Advanced imports using the import fred command Importing historical vintage data Searching, saving, and retrieving series information Describing series

Introduction and setup

import fred imports data from the Federal Reserve Economic Data (FRED) into Stata. FRED is maintained by the Economic Research Division of the Federal Reserve Bank of St. Louis and contains hundreds of thousands of economic and financial time series. FRED includes data from a variety of sources, including the Federal Reserve, the Penn World Table, Eurostat, the World Bank, and U.S. statistical agencies, among others. import fred extends freduse discussed in Drukker (2006).

Series in FRED are updated and revised over time as new observations are added and as older observations are revised in light of more complete source information. The series are updated on an annual, quarterly, monthly, weekly, or daily basis, depending on the series. Each time a series is updated or revised, a new "vintage" is created. The archived data, or historical vintage data, are data in their unrevised form as they would have been available on a particular date in history. These data are from Archival FRED, or ALFRED. import fred can import data from either FRED or ALFRED.

FRED data can be imported using the import fred command or using the FRED interface. If you are exploring FRED, learning the names of series, or importing series occasionally, we recommend using the FRED interface. If you already know the names of the series that you would like to import or if you repeatedly download series as they are updated, we recommend using the import fred command. You may also use the FRED interface to learn series names that you subsequently specify in import fred commands. See The FRED interface below to learn more about using this tool.

Whether you plan to use the FRED interface or the import fred command, you must first have a valid API key. API keys are provided by the St. Louis Federal Reserve and may be obtained from https://research.stlouisfed.org/docs/api/api_key.html. The key will be a 32-character alphanumeric string. You will be prompted to enter this key the first time you open the FRED interface. Alternatively, you can type

. set fredkey key, permanently

where key is your API key.

Example 1: A basic search and import

Suppose we want monthly data on the exchange rate between the U.S. dollar and the Japanese Yen. We can use fredsearch to find the name of this series in FRED.

. fredsearch us dollar yen exchange rate monthly

Series ID	Title	Data range	Frequency
EXJPUS	Japanese Yen to U	1971-01-01 to 2023-02-01	Monthly

Total: 1

The output says that EXJPUS is the name that FRED uses for this series. When we performed this search, 2023-02-01 was the last available observation. More data will be available when you type this command, so the endpoint of the data range will be more recent.

Having learned from the output that EXJPUS is the name that FRED uses for this series, we use import fred to import it.

. import fred EXJPUS

Summary

Series ID	Nobs	Date range	Frequency
EXJPUS	626	1971-01-01 to 2023-02-01	Monthly

of series imported: 1
 highest frequency: Monthly
 lowest frequency: Monthly

The output says that 626 monthly observations on EXJPUS were imported.

To clarify what we imported, we can describe the imported data and list the first five observations.

. describe

Contains data

Observations: 626
Variables: 3

Variable name	Storage type	Display format	Value label	Variable label
datestr daten EXJPUS	str10 int float	%-10s %td %9.0g		observation date numeric (daily) date Japanese Yen to U.S. Dollar Spot Exchange Rate

Sorted by: datestr

Note: Dataset has changed since last saved.

. list datestr daten EXJPUS in 1/5

	datestr	daten	EXJPUS
1.	1971-01-01	01jan1971	358.02
2.	1971-02-01	01feb1971	357.545
3.	1971-03-01	01mar1971	357.5187
4.	1971-04-01	01apr1971	357.5032
5.	1971-05-01	01may1971	357.413

Each series in FRED is paired with a string variable that records the daily date for each observation. import fred imports this daily date variable as the string variable datestr, and it creates daten, which is a Stata datetime variable that encodes the date in datestr. EXJPUS contains the observations on the FRED series EXJPUS.

Each series has metadata associated with it that is stored in the characteristics and may be viewed with the char list command. We now list out the metadata on EXJPUS.

```
. char list EXJPUS[]
 EXJPUS[Title]:
                              Japanese Yen to U.S. Dollar Spot Exchange Rate
 EXJPUS[Series_ID]:
                              EXJPUS
 EXJPUS[Source]:
                              Board of Governors of the Federal Reserve Syste..
 EXJPUS[Release]:
                              G.5 Foreign Exchange Rates
 EXJPUS[Seasonal_Adjustment]:
                              Not Seasonally Adjusted
 EXJPUS[Date_Range]:
                              1971-01-01 to 2023-02-01
 EXJPUS [Frequency]:
                              Monthly
                              Japanese Yen to One U.S. Dollar
 EXJPUS[Units]:
 EXJPUS[Last_Updated]:
                              2023-03-06 15:20:03-06
 EXJPUS[Notes]:
                              Averages of daily figures. Noon buying rates in..
```

See [P] char for more about characteristics.

4

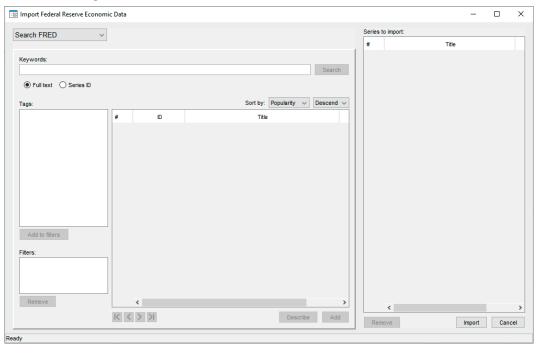
The FRED interface

The names of FRED series are not predictable. The FRED interface makes it easy to find series, to import series, and to explore the thousands of series by keyword searches or by browsing by category, release type, source, or release date.

Selecting

File > Import > Federal Reserve Economic Data (FRED)

from the menu opens the FRED interface.



In the top left-hand corner, the drop-down menu defaults to Search FRED, which searches for series by keywords that appear in those series' metadata. From this menu, we can also select Browse by category, Browse by release, Browse by source, and Search by release date.

Browse by category finds series by browsing through FRED defined categories, such as Production & Business Activity.

Browse by release finds series by browsing through FRED defined release types, such as the BEA Regions Employment and Unemployment and the Consumer Price Index.

Browse by source finds series by browsing through sources, such as the Bank of England, the US Bureau of the Census, and the University of Pennsylvania.

Search by release date finds regularly released series that were updated in a specified date range.

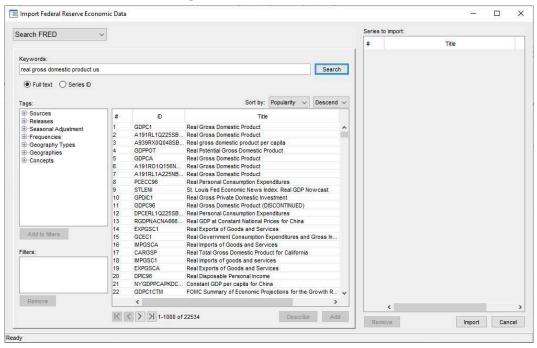
Example 2: Finding and importing series with the FRED interface

Suppose we want to import series measuring the real gross domestic product (GDP) in the U.S. and the interbank overnight interest rate controlled by the U.S. Federal Reserve, known as the Federal Funds Rate. We can use a keyword search and a then browse by category to find and select them for import.

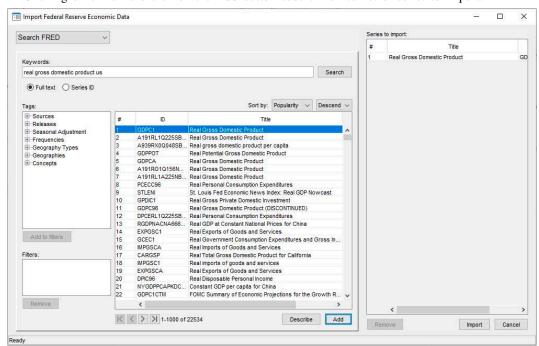
After selecting

File > Import > Federal Reserve Economic Data (FRED)

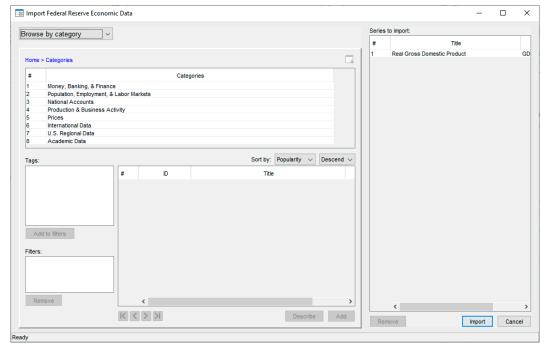
to open the control panel, we type real gross domestic product us in the *Keywords* field and click on the **Search** button, which produces



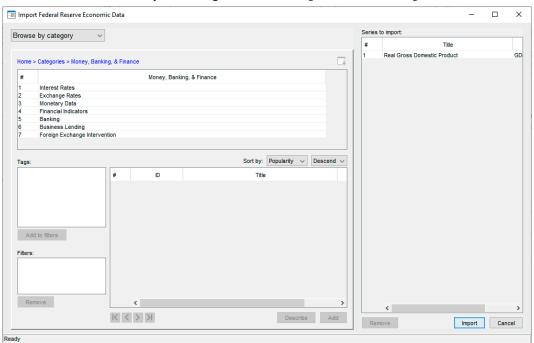
Clicking on GDPC1 and then on the Add button adds GDPC1 to list of series to import.



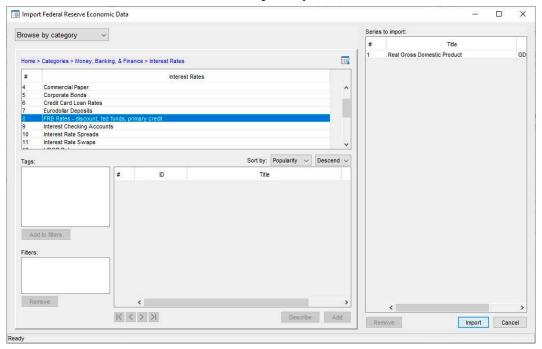
Now, we want to add the Federal Funds Rate series. We select Browse by category from the drop-down menu in the top left-hand corner.



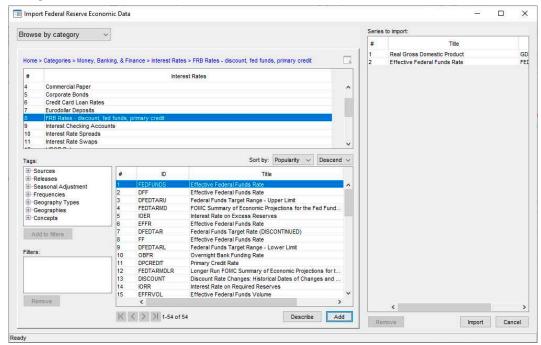
We double-click on Money, Banking, & Finance to get a list of subcategories.



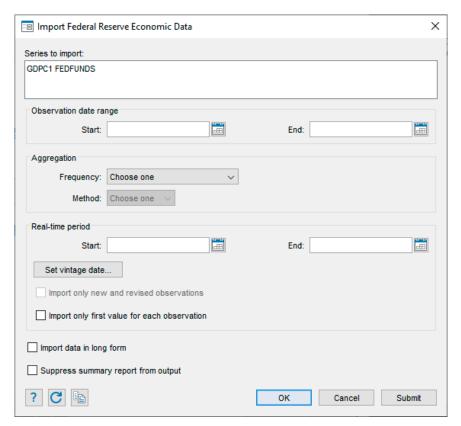
Next, we double-click on Interest Rates to get a list of interest-rate categories. Scrolling down, we find FRB Rates - discount, fed funds, primary credit.



We double-click on FRB Rates - discount, fed funds, primary credit to produce a list of interest-rate series. We click on FEDFUNDS and then on the **Add** button to add it the list of series to be imported.



Clicking on import brings up a dialog box that allows us to restrict the imported observations.



We click **OK** to import all available observations.

The output from the command issued by the control panel was

. import fred GDPC1 FEDFUNDS

Summary

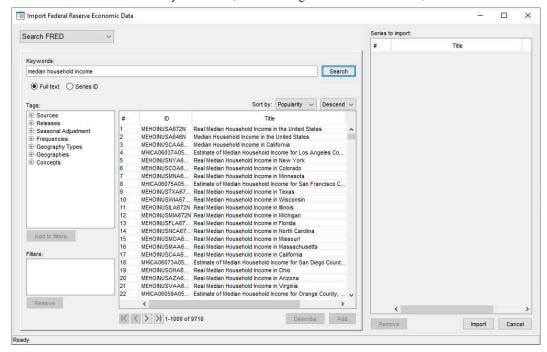
Series ID	Nobs	Date range	Frequency
GDPC1 FEDFUNDS	304 824	1947-01-01 to 2022-10-01 1954-07-01 to 2023-02-01	

of series imported: 2
 highest frequency: Monthly
 lowest frequency: Quarterly

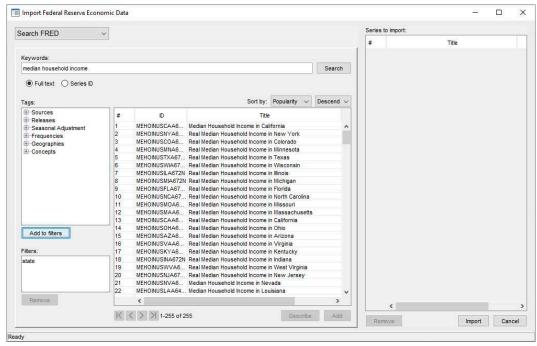
The number of observations and the date ranges will differ when you follow these same steps using the FRED interface, because more data have been made available.

Example 3: Refining a search using tags

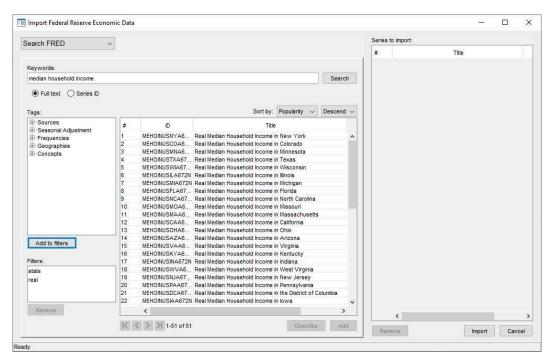
Suppose that we want to find and import data on the median income in each U.S. state and the District of Columbia for each available year. After opening the control panel, typing median household income in the *Keywords* box, and clicking on the **Search** button, we see



This keyword search finds thousands more series than the 51 we want. To filter the found series by the tag state, we expand the Geography Types category, click on state, and then click on the **Add to filters** button, which produces



There are still too many series. To filter the series by the tag real, we expand the Concepts category, click on real, and then click on the **Add to filters** button, which produces the desired 51 series.



After selecting the 51 series, we add them to the import list by clicking on the **Add** button. We could now import them by clicking on the **Import** button.

Advanced imports using the import fred command

FRED data users commonly import series of different frequencies.

Example 4: Importing series with different frequencies

Suppose we wish to import current data on U.S. real GDP, the price level, and the interest rate. These data are stored in FRED with the series IDs "GDPC1", "GDPDEF", and "FEDFUNDS", so we supply those names to import fred.

. import fred GDPC1 GDPDEF FEDFUNDS Summary

Series ID	Nobs	Date range	Frequency
GDPC1	304	1947-01-01 to 2022-10-01	Quarterly
GDPDEF	304	1947-01-01 to 2022-10-01	
FEDFUNDS	824	1954-07-01 to 2023-02-01	

of series imported: 3
 highest frequency: Monthly
 lowest frequency: Quarterly

FEDFUNDS is a monthly series, while GDPC1 and GDPDEF are quarterly series. To further illustrate, we list the observations on each variable from 1959 using the list command.

. :	list	if	year ((daten))==1959,	separator(3)
-----	------	----	--------	---------	----------	--------------

	datestr	daten	GDPC1	GDPDEF	FEDFUNDS
85. 86. 87.	1959-01-01 1959-02-01 1959-03-01	01jan1959 01feb1959 01mar1959	3121.936	16.347	2.48 2.43 2.8
88. 89. 90.	1959-04-01 1959-05-01 1959-06-01	01apr1959 01may1959 01jun1959	3192.38	16.372	2.96 2.9 3.39
91. 92. 93.	1959-07-01 1959-08-01 1959-09-01	01jul1959 01aug1959 01sep1959	3194.653	16.435	3.47 3.5 3.76
94. 95. 96.	1959-10-01 1959-11-01 1959-12-01	01oct1959 01nov1959 01dec1959	3203.759	16.499	3.98 4 3.99

FRED provides all series in daily date format, and each observation is recorded as existing on the first day of the period. For example, a monthly series records the observation in 1959 January as existing on 01Jan1959; a quarterly series records the observation in 1959 Q1 as existing on 01Jan1959. When importing series of different frequencies, the lower-frequency series will appear to contain gaps; these gaps are filled with missing values.

Example 5: Importing series at a desired frequency

Continuing with example 4, at times you may wish to import a high-frequency series at a particular lower frequency. This is accomplished with the aggregate() option. There are three aggregation methods available: you may take the within-period average, the sum, or the end-of-period value. The default is to take the within-period average.

. import fred GDPC1 GDPDEF FEDFUNDS, aggregate(quarterly) clear Summary

Series ID	Nobs	Date range	Frequency
GDPC1	304	1947-01-01 to 2022-10-01	Quarterly
GDPDEF FEDFUNDS	304 274	1947-01-01 to 2022-10-01 1954-07-01 to 2022-10-01	`

of series imported: 3

highest frequency: Quarterly lowest frequency: Quarterly

. list if year(daten) == 1959, separator(4)

	datestr	daten	GDPC1	GDPDEF	FEDFUNDS
49.	1959-01-01	01jan1959	3123.978	16.336	2.57
50.	1959-04-01	01apr1959	3194.429	16.361	3.08
51.	1959-07-01	01jul1959	3196.683	16.424	3.58
52.	1959-10-01	01oct1959	3205.79	16.489	3.99

4

4

The monthly series FEDFUNDS has been reduced to quarterly frequency. The value of FEDFUNDS for the first quarter of 1959, 2.57, is the average of its values for the three months in that quarter. The date variable daten now stores the first date of each quarter.

Example 6: Importing a subset of observations

The daterange() option causes import fred to restrict importing of data to only observations within the specified beginning and ending dates. daterange() takes two arguments, both of which must be either daily dates or missing (.). If a missing value is used for the first date, then all observations from the beginning up to the end date are imported. If a missing value is used for the second date, then all observations from the first date through the most current are imported.

Returning to example 4, we may wish to import only data between 1984 and 2005 for GDPC1, GDPDEF, and FEDFUNDS.

. import fred GDPC1 GDPDEF FEDFUNDS, daterange(1984-01-15 2005-12-31) clear Summary

Series ID	Nobs	Date range	Frequency
GDPC1	88	1984-01-01 to 2005-10-01	Quarterly
GDPDEF	88	1984-01-01 to 2005-10-01	
FEDFUNDS	264	1984-01-01 to 2005-12-01	

of series imported: 3
 highest frequency: Monthly
 lowest frequency: Quarterly

Note that GDPC1 and GDPDEF now have 88 observations rather than 278; similarly, FEDFUNDS has 264 observations rather than 745.

4

Importing historical vintage data

In example 1, we imported monthly data on the exchange rate between the U.S. Dollar and the Japanese Yen. The observations on EXJPUS listed in that example were observed end-of-day values. In contrast, the values in many FRED series, like the U.S. real gross domestic product series (GDPC1), are estimates. The values of observed series do not change over time. The values of estimated series change over time because the rules that define them change over time. A set of rules is known as a vintage.

FRED contains the most recent vintage of a given series. At times, you may wish to import prior vintages or to view the series as it would have been seen on a particular date in history. ALFRED contains prior vintages of economic data and allows you to import data as they were seen on a particular date in history. For example, you may import the real GDP series that you would have had access to on October 15, 2008.

By default, import fred imports data from the current vintage. The vintage() and realtime() options allow you to import data from prior vintages. You can request a single date, multiple dates, all vintages between two dates in history, or the complete revision history.

Example 7: Importing vintages by date

We wish to import the gross national product (GNP) series as it would have been available on September 16, 2008 and September 16, 2009, so we specify these dates in the vintage() option. We also use the daterange() option to import only observations since 2006:

- . import fred GNPC96, vintage(2008-09-16 2009-09-16) daterange(2006-01-01 .)
- > clear

Summary

Series ID	Nobs	Date range	Frequency
GNPC96_20080916 GNPC96_20090916	10 14	2006-01-01 to 2008-04-01 2006-01-01 to 2009-04-01	

of series imported: 2

highest frequency: Quarterly lowest frequency: Quarterly

. list, separator(4) abbreviate(16)

	datestr	daten	GNPC96_20080916	GNPC96_20090916
1.	2006-01-01	01jan2006	11286.5	12994.2
2.	2006-04-01	01apr2006	11365.1	13035.4
3.	2006-07-01	01jul2006	11370.8	13025.1
4.	2006-10-01	01oct2006	11426.5	13129.5
5.	2007-01-01	01jan2007	11419.1	13160.5
6.	2007-04-01	01apr2007	11541.7	13275.9
7.	2007-07-01	01jul2007	11719.9	13451.5
8.	2007-10-01	01oct2007	11758.3	13563.3
9. 10. 11. 12.	2008-01-01 2008-04-01 2008-07-01 2008-10-01	01jan2008 01apr2008 01jul2008 01oct2008	11760.9 11835.9	13525.4 13533.7 13470.7 13240.5
13.	2009-01-01	01jan2009		13018.1
14.	2009-04-01	01apr2009		12991.6

We specified one series and two vintage dates, so we have imported two series. Each vintage is named with the series requested and the date that it was requested. For example, the series GNPC96_20080916 reports real GNP as it was available on 16 September 2008. Note that the series is appended with the date requested, not the date the vintage was released.

These two vintages of GNPC96 differ dramatically because they are on different scales. The output also illustrates that, as of 16 September 2008, data on GNPC96 were only available through 1 April 2008.

4

Example 8: Importing vintages by real-time period

You may also wish to obtain the complete vintage history of a series between two dates. For example, we import all the vintages of real GNP from December 2007 through July 2010 by specifying this date range in the realtime() option.

. import fred GNPC96, realtime(2007-12-01 2010-07-31) clear Summary

Series ID	Nobs	Date range	Frequency
GNPC96_20071201	243	1947-01-01 to 2007-07-01	Quarterly
GNPC96_20071220	243	1947-01-01 to 2007-07-01	Quarterly
GNPC96_20080327	244	1947-01-01 to 2007-10-01	Quarterly
GNPC96_20080529	245	1947-01-01 to 2008-01-01	Quarterly
GNPC96_20080626	245	1947-01-01 to 2008-01-01	Quarterly
GNPC96_20080731	245	1947-01-01 to 2008-01-01	Quarterly
GNPC96_20080828	246	1947-01-01 to 2008-04-01	Quarterly
GNPC96_20080926	246	1947-01-01 to 2008-04-01	Quarterly
GNPC96_20081125	247	1947-01-01 to 2008-07-01	Quarterly
GNPC96_20081223	247	1947-01-01 to 2008-07-01	Quarterly
GNPC96_20090326	248	1947-01-01 to 2008-10-01	Quarterly
GNPC96_20090529	249	1947-01-01 to 2009-01-01	Quarterly
GNPC96_20090625	249	1947-01-01 to 2009-01-01	Quarterly
GNPC96_20090731	249	1947-01-01 to 2009-01-01	Quarterly
GNPC96_20090817	249	1947-01-01 to 2009-01-01	Quarterly
GNPC96_20090827	250	1947-01-01 to 2009-04-01	Quarterly
GNPC96_20090930	250	1947-01-01 to 2009-04-01	Quarterly
GNPC96_20091124	251	1947-01-01 to 2009-07-01	Quarterly
GNPC96_20091222	251	1947-01-01 to 2009-07-01	Quarterly
GNPC96_20100326	252	1947-01-01 to 2009-10-01	Quarterly
GNPC96_20100527	253	1947-01-01 to 2010-01-01	Quarterly
GNPC96_20100625	253	1947-01-01 to 2010-01-01	Quarterly
GNPC96_20100730	253	1947-01-01 to 2010-01-01	Quarterly
GNPC96_20100731	253	1947-01-01 to 2010-01-01	Quarterly

of series imported: 24 highest frequency: Quarterly lowest frequency: Quarterly

Each series contains the data from a vintage, and each series' name is appended with the date that the vintage was released. 4

Different vintages of a series may not be directly comparable. For example, the units of a series may change over time. The different vintages must be converted to a common unit before they are analyzed, and it is crucial that you be aware of the units of the vintages you are analyzing.

Note that there is slightly different behavior depending on whether you specify vintage dates or import all vintages within a real-time period. If you specify a list of dates, then each vintage will be named series_date. On the other hand, if you import every vintage between two dates using the realtime() option, then each vintage will be named series_vintage_date. This behavior follows FRED's behavior when handling vintages.

Searching, saving, and retrieving series information

fredsearch finds series that match keywords or tags. Around 5,000 tags are supplied by FRED. You can also search by keywords, which will search for the keyword anywhere in the metadata of a series.

You can save the names of the series found by a search to a file and then import these series. The following example uses tags in combination with keywords to import median income per capita for states in the United States.

Example 9: Using the search engine

Suppose we wish to import median income per capita for each state. This requires us to identify 51 series, one for each state and the District of Columbia. The series IDs may follow some pattern, but it is not immediately obvious what those IDs are. We could use the FRED interface, as in example 3, or we could use fredsearch to search for the relevant series, save the IDs to a file, and use that file to load the correct series. This example takes the latter approach.

The fredsearch command invokes the search engine. fredsearch keywords allows you to search for keywords anywhere in the series metadata. The tags() option allows you to filter the search results using some of FRED's 5,000 designated tags.

. fredsearch median household income, tags(state real)

Series ID	Title	Data range	Frequency
MEHOINUSNYA672N	Real Median Househ	1984-01-01 to 2021-01-01	Annual
MEHOINUSTXA672N	Real Median Househ	1984-01-01 to 2021-01-01	Annual
MEHOINUSFLA672N	Real Median Househ	1984-01-01 to 2021-01-01	Annual
MEHOINUSMIA672N	Real Median Househ	1984-01-01 to 2021-01-01	Annual
MEHOINUSDCA672N	Real Median Househ	1984-01-01 to 2021-01-01	Annual
MEHOINUSCAA672N	Real Median Househ	1984-01-01 to 2021-01-01	Annual
MEHOINUSMNA672N	Real Median Househ	1984-01-01 to 2021-01-01	Annual
MEHOINUSMAA672N	Real Median Househ	1984-01-01 to 2021-01-01	Annual
MEHOINUSAZA672N	Real Median Househ	1984-01-01 to 2021-01-01	Annual
MEHOINUSWIA672N	Real Median Househ	1984-01-01 to 2021-01-01	Annual
MEHOINUSINA672N	Real Median Househ	1984-01-01 to 2021-01-01	Annual
MEHOINUSMOA672N	Real Median Househ	1984-01-01 to 2021-01-01	Annual
MEHOINUSOKA672N	Real Median Househ	1984-01-01 to 2021-01-01	Annual
MEHOINUSCOA672N	Real Median Househ	1984-01-01 to 2021-01-01	Annual
MEHOINUSPAA672N	Real Median Househ	1984-01-01 to 2021-01-01	Annual
MEHOINUSUTA672N	Real Median Househ	1984-01-01 to 2021-01-01	Annual
MEHOINUSALA672N	Real Median Househ	1984-01-01 to 2021-01-01	Annual
MEHOINUSILA672N	Real Median Househ	1984-01-01 to 2021-01-01	Annual
MEHOINUSWVA672N	Real Median Househ	1984-01-01 to 2021-01-01	Annual
MEHOINUSNCA672N	Real Median Househ	1984-01-01 to 2021-01-01	Annual
MEHOINUSORA672N	Real Median Househ	1984-01-01 to 2021-01-01	Annual
MEHOINUSGAA672N	Real Median Househ	1984-01-01 to 2021-01-01	Annual
MEHOINUSMSA672N	Real Median Househ	1984-01-01 to 2021-01-01	Annual
MEHOINUSNEA672N	Real Median Househ	1984-01-01 to 2021-01-01	Annual
MEHOINUSNJA672N	Real Median Househ	1984-01-01 to 2021-01-01	Annual
MEHOINUSKYA672N	Real Median Househ	1984-01-01 to 2021-01-01	Annual
MEHOINUSOHA672N	Real Median Househ	1984-01-01 to 2021-01-01	Annual
MEHOINUSNHA672N	Real Median Househ	1984-01-01 to 2021-01-01	Annual
MEHOINUSIAA672N	Real Median Househ	1984-01-01 to 2021-01-01	Annual
MEHOINUSHIA672N	Real Median Househ	1984-01-01 to 2021-01-01	Annual
MEHOINUSCTA672N	Real Median Househ	1984-01-01 to 2021-01-01	Annual
MEHOINUSVAA672N	Real Median Househ	1984-01-01 to 2021-01-01	Annual
MEHOINUSKSA672N	Real Median Househ	1984-01-01 to 2021-01-01	Annual
MEHOINUSRIA672N	Real Median Househ	1984-01-01 to 2021-01-01	Annual
MEHOINUSSCA672N (output omitted)	Real Median Househ	1984-01-01 to 2021-01-01	Annual

Total: 51

In the above search command, we searched FRED for all series containing "median", "household", and "income" somewhere in their metadata, and restricted the search to series with the tags "state" (for states) and "real" (for inflation-adjusted series). The result is 51 series, one for each state and the District of Columbia.

fredsearch provides information about series but does not import them. We can save the search results to a file, then import all series that matched our search results:

- . fredsearch median household income, tags(state real) saving(myfile.dta) (51 series added to myfile.dta)
- . import fred, serieslist(myfile.dta) clear

Summary

Series ID	Nobs	Date range	Frequency
MEHOINUSNYA672N	38	1984-01-01 to 2021-01-01	Annual
MEHOINUSTXA672N	38	1984-01-01 to 2021-01-01	Annual
MEHOINUSFLA672N	38	1984-01-01 to 2021-01-01	Annual
MEHOINUSMIA672N	38	1984-01-01 to 2021-01-01	Annual
MEHOINUSDCA672N	38	1984-01-01 to 2021-01-01	Annual
MEHOINUSCAA672N	38	1984-01-01 to 2021-01-01	Annual
MEHOINUSMNA672N	38	1984-01-01 to 2021-01-01	Annual
MEHOINUSMAA672N	38	1984-01-01 to 2021-01-01	Annual
MEHOINUSAZA672N	38	1984-01-01 to 2021-01-01	Annual
MEHOINUSWIA672N	38	1984-01-01 to 2021-01-01	Annual
MEHOINUSINA672N	38	1984-01-01 to 2021-01-01	Annual
MEHOINUSMOA672N	38	1984-01-01 to 2021-01-01	Annual
MEHOINUSOKA672N	38	1984-01-01 to 2021-01-01	Annual
MEHOINUSCOA672N	38	1984-01-01 to 2021-01-01	Annual
MEHOINUSPAA672N	38	1984-01-01 to 2021-01-01	Annual
MEHOINUSUTA672N	38	1984-01-01 to 2021-01-01	Annual
MEHOINUSALA672N	38	1984-01-01 to 2021-01-01	Annual
MEHOINUSILA672N	38	1984-01-01 to 2021-01-01	Annual
MEHOINUSWVA672N	38	1984-01-01 to 2021-01-01	Annual
MEHOINUSNCA672N	38	1984-01-01 to 2021-01-01	Annual
MEHOINUSORA672N	38	1984-01-01 to 2021-01-01	Annual
MEHOINUSGAA672N	38	1984-01-01 to 2021-01-01	Annual
(output omitted)			

of series imported: 51 highest frequency: Annual lowest frequency: Annual

This example showed how to quickly import 51 series for median household income by state. A similar procedure can quickly isolate and import the roughly 200 series that report data on infant mortality by country or the roughly 200 series that report the investment share of GDP by country.

Describing series

freddescribe provides facilities to describe series based on their metadata. freddescribe series_list provides a brief summary of series_list. The series are only described, not imported.

With the detail option, detailed series metadata are displayed, including the full title of the series, the source agency, the source data release, seasonal adjustment, date range for which observations exist, frequency of observations, units, date and time that the series was last updated, and notes, which contain FRED's notes about the series. Finally, the full metadata includes a list of all vintage dates associated with the series.

Specifying the realtime (start end) option on freddescribe provides information about a series by a real-time period. This option allows you to see how a series' units have changed over time. freddescribe will display the series description for each vintage between the specified start and end dates.

freddescribe, realtime(. end) describes all vintages from the first available vintage up to that of end. Similarly, freddescribe, realtime(start) describes all vintages from start up through the most current vintage available.

Example 10: Describing series

Suppose we wish to know what vintages are available for real GDP, whose FRED series name is GDPC1. We use freddescribe with the detail option to list all the vintages.

. freddescribe GDPC1, detail

Title:	Real Gross	Real Gross Domestic Product			
Source:	U.S. Bureau	U.S. Bureau of Economic Analysis			
Release:		Gross Domestic Product			
Seasonal adjustment:	Seasonally	Adjusted Ann	ual Rate		
Date range:	1947-01-01	to 2022-10-0	1		
Frequency:	Quarterly				
Units:	Billions of	Chained 201	2 Dollars		
Last updated:	2023-02-23	07:53:02-06			
Notes:	BEA Account	Code: A191R	X Real gros	s domestic p	roduct i
Vintage dates:	1991-12-04	1991-12-20	1992-01-29	1992-02-28	1992-03-26
	1992-04-28	1992-05-29	1992-06-25	1992-07-30	1992-08-27
	1992-09-24	1992-10-27	1992-11-25	1992-12-22	1993-01-28
	1993-02-26	1993-03-26	1993-04-29	1993-05-28	1993-06-23
	1993-07-29	1993-08-31	1993-09-29	1993-10-28	1993-12-01
	1993-12-22	1994-01-28	1994-03-01	1994-03-31	1994-04-28
	1994-05-27	1994-06-29	1994-07-29	1994-08-26	1994-09-29
	1994-10-28	1994-11-30	1994-12-22	1995-01-27	1995-03-01
	1995-03-31			1995-06-30	
	1995-08-30	1995-09-29	1995-10-27	1996-01-19	1996-02-23
(output omitted)					

Total: 1

Vintages since 1991 are available for download. If we had not specified detail, only the series name, start and end date, and frequency would have been displayed.

4

Example 11: Obtaining historical descriptions

Information for real GNP in the United States is contained in FRED series GNPC96. Real GNP is expressed in the units of some base year, and over time the base year changes. In this example, we will examine how the units for GNPC96 have changed over time by requesting a description of all vintages up through December 31, 2015 using the realtime() option.

. freddescribe GNPC96, realtime(. 2015-12-31)

Series ID	Real time	Units
GNPC96 GNPC96	1958-12-21 to 1959-02-18 1959-02-19 to 1965-08-18	Billions of 1957 Dollars Billions of 1954 Dollars
GNPC96 GNPC96	1965-08-19 to 1976-01-15 1976-01-16 to 1985-12-19	Billions of 1958 Dollars Billions of 1972 Dollars
GNPC96 GNPC96	1985-12-20 to 1991-12-03	Billions of 1982 Dollars Billions of 1987 Dollars
GNPC96 GNPC96	1996-01-19 to 1999-10-28 1999-10-29 to 2003-12-09	Billions of Chained 1992 Dollars Billions of Chained 1996 Dollars
GNPC96 GNPC96	2003-12-10 to 2009-07-30 2009-07-31 to 2013-07-30	Billions of Chained 2000 Dollars Billions of Chained 2005 Dollars
GNPC96	2013-07-31 to 2015-12-31	Billions of Chained 2009 Dollars

Total: 11

Vintages for this series begin in 1958. A new row signifies a change in units. There are 11 total changes in units in GNPC96. Every vintage of GNPC96 between 2009-07-31 and 2013-07-30, for example, is in the units "Billions of chained 2005 dollars". Meanwhile, vintages since 2013-07-30 are in units "Billions of chained 2009 dollars". Real GNP vintages from 2010 and 2014 will not be

Additional information by real-time period can be obtained by specifying the detail option. We can inspect the details of vintages since 2008:

immediately comparable due to the difference in units; they should be converted into a common unit

. freddescribe GNPC96, detail realtime(2007-12-31 2013-01-15)

GNPC96	2007-12-31 to 2009-07-30			
Title:	Real Gross National Product			
Source:	U.S. Bureau of Economic Analysis			
Release:	Gross Domestic Product			
Seasonal adjustment:	Seasonally Adjusted Annual Rate			
Date range:	1947-01-01 to 2009-01-01			
Frequency:	Quarterly			
Units:	Billions of Chained 2000 Dollars			
Last updated:	2009-06-25 10:47:06-05			
Notes:	BEA Account Code: A001RX1 A Guide to the National Inco			
Vintage dates:	2008-03-27 2008-05-29 2008-06-26 2008-07-31 2008-08-28			
	2008-09-26 2008-11-25 2008-12-23 2009-03-26 2009-05-29			
	2009-06-25			
GNPC96	2009-07-31 to 2013-01-18			
Title:	Real Gross National Product			
Source:	U.S. Bureau of Economic Analysis			
Release:	Gross Domestic Product			
Seasonal adjustment:	Seasonally Adjusted Annual Rate			
Date range:	1947-01-01 to 2012-07-01			
Frequency:	Quarterly			
Units:	Billions of Chained 2005 Dollars			
Last updated:	2012-12-20 08:17:16-06			
Notes:	BEA Account Code: A001RX1 A Guide to the National Inco			
Vintage dates:	2009-07-31 2009-08-17 2009-08-27 2009-09-30 2009-11-24			
_	2009-12-22 2010-03-26 2010-05-27 2010-06-25 2010-07-30			
	2010-08-27 2010-09-30 2010-11-23 2010-12-22 2011-03-29			
	2011-05-26 2011-06-24 2011-07-29 2011-08-26 2011-09-29			
	2011-11-22 2011-12-22 2012-03-29 2012-05-31 2012-06-28			

Total: 2

before analysis.

The detail option provides much of the same information as it did without realtime(), but now a new detail block is provided for each vintage where the details themselves change. Most of the details remain constant across vintages, but in this example, "Units" and "Date range" are different for each block.

The vintage list is now separated, with each vintage falling into the appropriate describe block. For example, all vintages of GNPC96 in 2010 have metainformation corresponding to the block that describes vintages from 2009-07-31 to 2013-01-15.

Stored results

fredsearch stores the following in r():

Scalars

r(series_ids)

list of series IDs contained in the search results

References

Drukker, D. M. 2006. Importing Federal Reserve economic data. Stata Journal 6: 384-386.

Schenck, D. 2017. Importing data with import fred. The Stata Blog: Not Elsewhere Classified. https://blog.stata.com/2017/08/08/importing-data-with-import-fred/.

Also see

- [D] **import** Overview of importing data into Stata
- [D] **import delimited** Import and export delimited text data
- [D] **import haver** Import data from Haver Analytics databases
- [D] odbc Load, write, or view data from ODBC sources
- [TS] **tsset** Declare data to be time-series data

Stata, Stata Press, and Mata are registered trademarks of StataCorp LLC. Stata and Stata Press are registered trademarks with the World Intellectual Property Organization of the United Nations. StataNow and NetCourseNow are trademarks of StataCorp LLC. Other brand and product names are registered trademarks or trademarks of their respective companies. Copyright (c) 1985–2023 StataCorp LLC, College Station, TX, USA. All rights reserved.



For suggested citations, see the FAQ on citing Stata documentation.